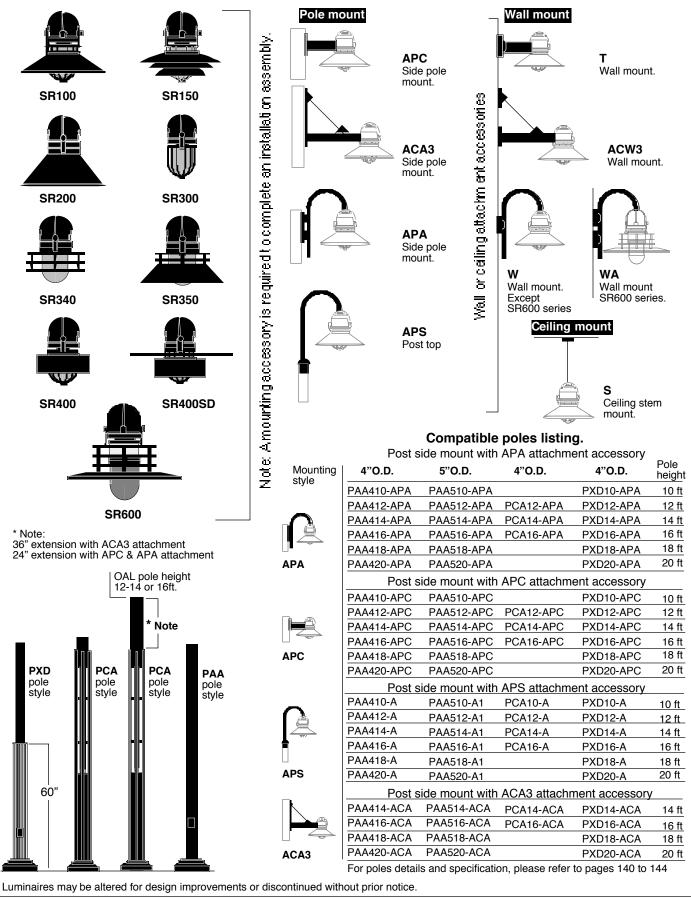


Luminaries may be altered for improvements or discontinued without prior notice.

LUMINIS [USA] - 3555 NW 53rd Court, Fort Lauderdale, FL.33309 Tel: 954 .717 .4155 Fax: 954 . 717.4157 Web: www.luminis.com LUMINIS [Canada] - 87 C Brunswick D.D.O. Q.C. Canada H9B 2J5 Toll free: 888 .401 .6999 Sept. 2006 Rev. Feb.2007

LUMINIS

MOUNTING ACCESSORIES SCIROCCO

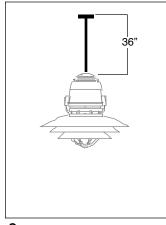


LUMINIS [USA] - 3555 NW 53rd Court, Fort Lauderdale, FL.33309 LUMINIS [Canada] - 87 C Brunswick D.D.O. Q.C. Canada H9B 2J5 Toll free: 888 .401 .6999 Web: www.luminis.com June.2007



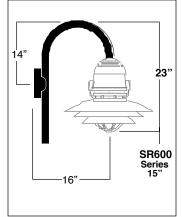
LUMÍNÍS

MOUNTING ACCESSORIES SCIROCCO

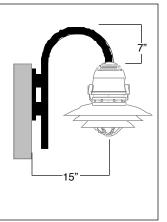


-S

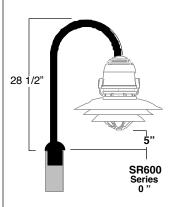
15° swivel ceiling mount with 1/2" dia.X36"lg aluminum stem. luminaire top adaptor allowing to cut stem to length on site.(Mounts over a standard 4" octagonal box with 3 1/2" C/C holes)



W -1 5/8" Dia. shepherd aluminum arm wall mount, with a cast aluminum wall cover and galvanized steel mounting plate. WA- For SR600 series with double wall cast mounting plate



APA -1 5/8" Dia. shepherd aluminum side pole mount. (EPA: 0.15)



APS -1 5/8" Dia. shepherd aluminum post top mount, with a cast aluminum tenon to fit with a 3 3/4" I.D. pole. (EPA: 0.15)

F

3

5 1/8"

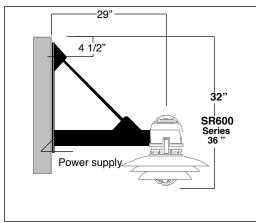
T-1" x 3" extruded aluminum wall

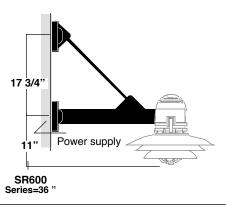
aluminum cover and galvanized

steel mounting plate.

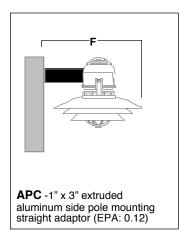
mounting straight adaptor with cast

5 5/8





ACA3 -1" x 3" extruded aluminum Davit arm pole mounting adaptor designed to fit with 4 to 5" dia. poles.1/2" dia.X 45° standard natural stainless steel rod support. (EPA: 0.7)



ACW3 -1" x 3" extruded aluminum Davit arm wall mounting adaptor with cast aluminum covers and galvanized steel mounting plates. 1/2" dia.X 45° standard natural stainless steel rod support.

| | Option "T " | Option "APC " | |
|----------------------------------|------------------|----------------|--|
| | E | F | |
| SR100 SR150 SR200 SR350 | 22 1/2" | 21 1/2" | |
| SR300 | 17" | 16" | |
| SR400SD SR410SD | 24 1/2" | 23 1/2" | |
| SR400 SR410 | 18 1/2" | 18 1/2" | |
| SR600 | 25" | 24" | |
| Above listed | dimensions may y | ary upon minor | |

Above listed dimensions may vary upon minor design changes. For critical conditions, please consult factory.

Luminaries may be altered for improvements or discontinued without prior notice.

LUMINIS [USA] - 3555 NW 53rd Court, Fort Lauderdale, FL.33309 LUMINIS [Canada] - 87 C Brunswick D.D.O. Q.C. Canada H9B 2J5 Tel: 954 .717 .4155 Fax: 954 . 717 .4157 Toll free: 888 .401 .6999

Lauderdale, FL.33309 Tel: 954 .717 .41

Web: www.luminis.com June.2007



LUMÍNÍS

MOUNTING ACCESSORIES SCIROCCO

Please specify selected option as a suffix to the specified model number. Some options may not be compatible when used in the same luminaire. This information is indicated when it is applicable.

| Slope ceiling adaptor | | Longer suspension stem Option | | |
|---|---|--|---|--|
| | Option: SW45 45° hang straight ball swivel for 5/8" dia. suspension stem. | STM STM | suspension stem. | |
| SW45 | | and rethreaded externally suffix | ther factory cut to size length add - STM with desired length to og# max.120" | |
| Suspension power cord Note: cable size and type may change at factory discretion upon availability, to accommodate required wiring with selected option. | Option: SPW (White) SPB (Black) 3/18 X 36"lg. power cord with adjustable aircraft cable. SPB Black power cable only with options EM42 / EM42S QS / DS/ DS2 | Spiral power cord Option: TCW (White) TCB (Black) 3/18 Spiral power cord Max. 277V Standard extended length: 3ft. Not applicable when using options EM42 / EM42S QS / DS/ DS2 | Aluminum hood Option: FH One piece solid aluminum reflector hood.All painted same color as luminaire. Replaces slotted standard hood. | |
| Safety suspension cable | Pier mount adaptor | Impact resistant diffuser | | |
| Option: STC Safety aircraft suspension cable, for applications with earthquake regulations. Cables extends 18" beyond canopy. (Secured to building structure) | Option: PM Pier mount or short wall perimeter mounting adaptor plate. Fits with SR500 series | Option: PC5 High impact white translucent U.V. stabilized acrylic diffuser. Max. 50W H.I.D. or 2x32w C.F.L | | |
| Quartz lamp restrike | Light photo sensor | | Emergency battery pack | |
| Option: QRS Quartz restrike standby lamp kit max.100W DC bayonet type | Option: PH1 -120V PH2 - 277 / 347V PH1 & PH2 Photo electric sensors, are installed with luminaire when specified with C.F.L. sources. For H.I.D sources PH1 or PH2 are installed with pole only. (see options APA/APS/ACA3/APC) | | For 57w & 70w: Consult factory EM42 For SR700 One lamp: 26w: 450 Lmns 32w: 575 Lmns. 42w: 750 Lmns. Please refer to page 16 for more details | |
| Quartz lamp restrike Option: QS Quartz lamp socket for external 120V emergency power input. Separate 120V dedicated wiring is included. max.100 W DC bayonet type. (Lamp is not included.) Not Applicable with CFL lamps. | | Fuse Option FS Ballast protection fu Available with H.I.D Iuminaires only | | |
| Emergency battery back-up EM42 / EM42S | HOT | BLK AC hellest | Note: EM42 option is supplied with integral test switch and pilot light. | |
| <u>One lamp:</u> 26w: 450 Lmns Time: 90 Mnts 32w: 575 Lmns. 120/277V / T 0 42w: 750 Lmns. Note: Use of Emergency battery, re | P ^o C diagram for <u>120V</u> factory connection. | Black/120V (Factory wired) | EM42S is supplied with additional wiring for external remotely installed test switch and pilot light. Please refer to luminaire specification sheet option | |
| and regular testing to ensure corre (please refer to manufacturer's ins For 57w & 70w: | | (Cap unused lead.) | listing. | |
| (please refer to manufacturer's ins For 57w & 70w: (Remote installation only) Consult | factory | Single pole test switch (Break | U | |
| (please refer to manufacturer's ins For 57w & 70w: (Remote installation only) Consult | | , | | |